Prenatal Questionnaire Example



Patie	ent Name:	Ioday's Date:
Prima	ary Language: English/Spanish/Other:	# Weeks Pregnant:
	Questions	
1.	Have you heard about "Talk With Me Baby"? □ Yes □ No	
	If yes, from where: (mark all that apply)	
	□ Clinic □ NICU □ Signs/Flyers □ FBC □ WIC □ Customer Service □ MB □ Centering □ Other:	-
2.	How important is it to talk with your baby in order to help them learn to read? ☐ Very Important ☐ Important ☐ Somewhat Important ☐ Not Important	
3.	How early do you think you should start talking to your baby? ☐ Before birth ☐ After baby is born	
4.	How comfortable do you think you will be having a back and forth conversation with your new □ Very Comfortable □ Comfortable □ Somewhat Comfortable	/born baby?
5.	What is your age?	
6.	Do you have other children? □ Yes □ No If yes: How many Ages _	
7.	What is your highest level of education?	
	 □ Up to Middle School □ Some High School □ Some College □ College Graduate 	



Parent Discharge Questionnaire Example



Patie	nt Name:	Bab	oy's name	Date:
Primary Language: English/Span		Spanish/Other:		Patient MRN:
			Questions	
1.	Have you heard abou □ Yes □ No	t what you can do to help your	baby develop their language and	reading skills during your care?
	If yes, from where: (n	nark all that apply)		
	□ Clinic □ FBC □ MB	□ NICU□ WIC□ Centering	☐ Signs/Flyers☐ Customer Service☐ Other:	
2.	When did you start ta ☐ Before birth ☐ A	lking with your baby? At or soon after birth		
3.	How important is it to ☐ Very Important	o talk with your baby in order to	•	:
4.	How comfortable are ☐ Very Comfortable	you having a back and forth co ☐ Comfortable ☐ Son	onversation with your baby? newhat Comfortable	
		Su	pplemental Questions	
5.	What is your age? (mo	pm)		
6.	Do you have other ch	ildren? □ Yes □ No	If yes: How many	Ages
7.	What is your highest I	evel of education?		
	□ Up to Middle Scho□ Some High School	O	ate/GED □ College Gradua	te
8.	Where will your baby	receive followup care? (check c	one)	
	□ ASA□ Brookhaven□ East Point	□ Grady IDP □ Kirkwood □ North Fulton	□ Hughes Spalding □ Camp Creek □ Undecided	□ Other
9.	Other Notes			



Staff Feedback Questionnaire Example



The following survey was used by flagship hospital Grady's TWMB Team to get staff feedback on implementation progress, deepen staff engagement in co-creating the TWMB ecosystem on their unit and identify areas of focus for the upcoming year.

The survey was part of an event hosted by the TWMB team to celebrate 2 years of TWMB@Grady.

Nai	ne:Unit:
Em	ail:Mobile Phone Number (optional)
1.	On a scale of 1-10, with 1 being the lowest and 10 being the highest, how successful do you think this initiative is in building the TWMB Ecosystem on your unit? * 1 2 3 4 5 6 7 8 9 10 Worst O O O O O O Best What makes TWMB successful?
	What hinders the success of TWMB?
2.	On a scale of 1-10, with 1 being the lowest and 10 being the highest, how effective are your family coaching skills in helping them understand, embrace and utilize TWMB practices? * 1 2 3 4 5 6 7 8 9 10 Worst O O O O O O Best
	In your experience, what are the best times or situations to coach families on TWMB?

Staff Feedback Questionnaire Example



	What personally motivates you to coach families on TWMB practices?
3.	On a scale of 1-10, with 1 being the lowest and 10 being the highest, how impactful has the coaching, education, feedback and support you've received been in helping you to be a better family coach? * 1 2 3 4 5 6 7 8 9 10 Worst O O O O O Best
	What specific kinds of coaching, education, feedback and support have you personally found to be most helpful?
	What other types of support would help strengthen your family coaching skills?
1	Please share any other comments you have about TWMB in the space below:
4.	Thease share any other comments you have about 1 vvivib in the space below.

THANK YOU!

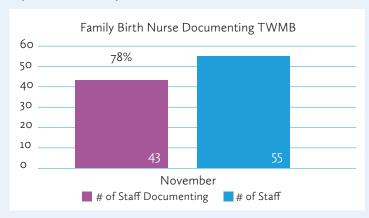


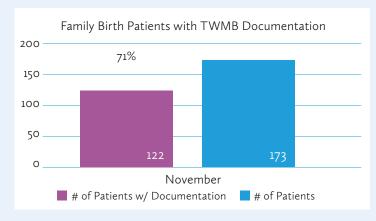
Monthly Unit Snapshot Example Report



Unit leaders are more effective champions of embedding TWMB into the unit culture when they get regular updates on implementation progress. Monthly snapshot reports help keep unit leaders informed and help identify successes, opportunities for growth and areas of focus. Below is an example of a monthly snapshot report created for flagship hospital Grady's Family Birth Center.

Inpatient Data: Epic TWMB Documentation





Inpatient "Star" Documenters

Carmichael, Ayia Cole, Chance Crawland, Kiyana Eberd, Beryl Harrison, Sheryl Isly, Selam Lewis, Jackie Muellner, Denise Monet, Geraldine Onuk, Ashe'

TWMB Coach Training (as of 12/7/2021)

- Family Birth Center Staff Trained: 95%
- Family Birth Center Staff Members needing training: 3

November/December Discussion

Data Observations

- 71% of patients reflected TWMB documentation in their electronic health record. This exceeds the Division goal.
- 78% of clinic nurses were reported as having documented TWMB concepts during the month of November. This is the same as last month's percentages and exceeds the Division goal of =/> 70%.

What We Accomplished

 Congratulations! FBC is currently in 90th percentile with regard to staff completion of the TWMB Annual Skills Assessment. Will continue to monitor progress and report. Team members are available for any and all assistance needed and can provide detailed reporting to management for purposes of staff follow-up.

Focus for the Month

- Collaborate with FBC leadership/ educators to increase TWMB signage/presence on the unit
- Reach for 100% goal for TWMB Annual Skills
- Continue to search for meaningful ways to introduce interdepartmental collaborative efforts
- Identify TWMB resources/training needed to improve quality of patient coaching

Data Source: Epic and HR Reports





Division and unit leaders are more effective champions of embedding TWMB into the unit culture when they get regular updates on implementation progress.

Quarterly reports help keep division and unit leaders informed and help identify successes, opportunities for growth and areas of focus. Below is an example of a monthly snapshot report created for flagship hospital Grady's Women and Infant Health Services.

Q3 - 2021 Program Monitoring & Evaluation Report

TWMB Staff Training And Orientation

Data Sources: WIHS Coach Training and HR Reports

WIHS Division Goal: 92%

Currently Employed WIHS Staff	July (n = 253)	August (n = 251)	September (n = 256)	Q3 (x=253)
Percentage of WIHS Staff Trained	86.1	92.0	90.2	
Total #WIHS Coaches¹ (includes existing and newly trained Coaches)	218	231	231	226
Number of Coaches Not Trained	35	20	25	26

#New Coaches Trained & #New Hires Oriented	July	August	September	Q3 (n)
New WIHS Coaches Trained ²	7	12	12	31
Grady New Hire Orientation ³	158	234	132	524

- 1. Coaches have successfully completed the TWMB Coach Training Course
- 2. New Coaches completed initial training in the month/year indicated and are included in the Total.
- 3. TWMB information is included in the orientation packet for all new hires. Prior to March 2020, a 30-minute TWMB presentation was provided.





Outpatient Staff And Patient Participation In TWMB Coaching

Data Sources: OB Clinic Epic and HR Reports

NURSES Documenting TWMB WIHS Division Goal: 70%

Date Range: July 2021	
# of Staff:	19
# of Staff documenting:	17
% of Staff documenting:	89%

Date Range: August 2021		
	# of Staff:	19
	# of Staff documenting:	16
	% of Staff documenting:	84%

Date Range: September 2021		
# of Staff:	20	
# of Staff documenting:	17	
% of Staff documenting:	85%	

PATIENTS With TWMB Documentation WIHS Division Goal: 70%

Date Range: July 2021	
# of Patient visits:	780
# of Patients with documentation:	722
% of Patients with documentation:	93%

Date Range: August 2021	
# of Patients:	729
# of Patients with documentation:	685
% of Patients with documentation:	94%

Date Range: September 2021		
# of Patients:	750	
# of Patients with documentation:	663	
% of Patients with documentation:	88%	

Inpatient Staff And Patient Participation In TWMB Coaching

Data Sources: Family Birth Center + Mother-Baby + NICU Unit Epic, HR Reports and QlikView

NURSES Documenting TWMB WIHS Division Goal: 70%

Date Range: July 2021	
# of Staff:	161
# of Staff documenting:	129
% of Staff documenting:	80%

Date Range: August 2021	
# of Staff:	159
# of Staff documenting:	119
% of Staff documenting:	75%

Date Range: September 2021	
# of Staff:	157
# of Staff documenting:	136
% of Staff documenting:	87%

PATIENTS With TWMB Documentation WIHS Division Goal: 70%

Date Range: July 2021		
469		
351		
75%		

Date Range: August 2021		
# of Patients:	434	
# of Patients with documentation:	293	
% of Patients with documentation:	68%	

Date Range: September 2021	
# of Patients:	409
# of Patients with documentation:	332
% of Patients with documentation:	81%

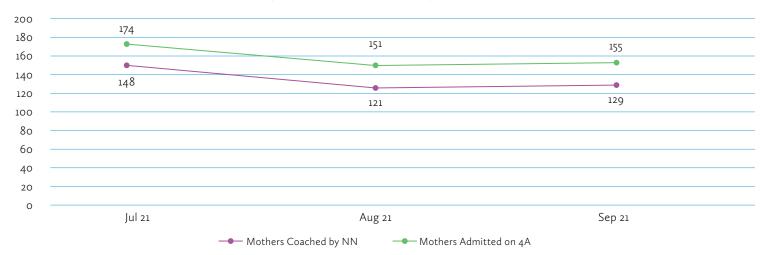
^{*} Team members document coaching of parents and provision of language nutrition to babies in the EMR using a TWMB check-list template and optional narrative comments.



Inpatient Data: Mothers Interviewed/Coached By Twmb Nurse Navigators (Nn)

Data Sources: Mother-Baby Unit TWMB Inpatient Survey, Census Reports

Q3 - 2021 Mothers Coached by NN on Unit



^{*} The TWMB Nurse Navigators interview inpatient mothers using the Inpatient Survey, educate and coach parents on an as needed basis to help fill gaps in learning and mastery of skills.


Inpatient Data: Mother's Demographic And Engagement Information

Data Source: Mother-Baby Unit TWMB Inpatient Survey

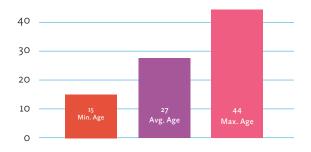
Language Spoken

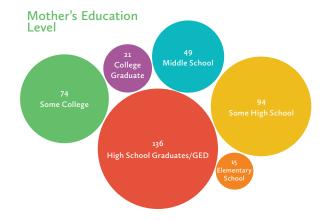
Qtr of Date	Primary Language	Moms	% of Total Count
Q ₃	English	352.0	89.1%
	Spanish	31.0	7.9%
	French	5.0	1.3%
	Amharic	5.0	1.3%
	Bengali	1.0	0.3%
	Arabic	1.0	0.3%

Number of Children



Age of Mother (years)







	Jul: (n= 148)	Aug: (n = 121)	Sep: (n = 129)
Mothers Age (Average)	x	x	x
	26	28	26
Number of Additional Children at home (Average)	x	x	x
Mothers Highest Education Level	n (%)	n (%)	n (%)
Up to Middle School	26 (17.6)	21 (17.4)	17 (13.2)
Some High School	33 (22.3)	28 (23.1)	33 (25.6)
High School Graduate/GED	52 (35.1)	23 (19)	49 (38)
Some College	28 (18.9)	20 (16.5)	26 (20.2)
College Graduate	7 (4.7)	12 (9.9)	2 (1.6)
Home Language	n (%)	n (%)	n (%)
English	129 (87.2)	98 (81)	123 (95.3)
Spanish	13 (8.8)	13 (10.7)	5 (3.9)
French	3 (2.0)	1 (0.8)	1 (0.8)
Amharic	2 (1.4)	3 (2.5)	0 (0.0)
Arabic	0 (0.0)	1 (0.8)	0 (0.0)
Bengali	0 (0.0)	1 (0.8)	0 (0.0)
Other	0 (0.0)	0 (0.0)	0 (0.0)
Had Prior Knowledge of TWMB	n (%)	n (%)	n (%)
Yes	139 (93.9)	119 (98.3)	123 (95.3)
No	9 (6.1)	2 (1.7)	6 (4.7)
From Where?	n (%)	n (%)	n (%)
Clinic	116	109	108
FBC	126	95	112
MB	129	103	103
NICU	5	4	2
WIC	0	0	0
Signs/Flyers	0	0	0
Customer Service	0	0	0
Centering	0	0	0
Other	6	0	2
When Mom Started Talking to Baby	n (%)	n (%)	n (%)
Before birth	143 (96.6)	115 (95)	127 (98.4)
After baby is born	4 (2.7)	4 (3.3)	2 (1.6)



	Jul: (n= 148)	Aug: (n = 121)	Sep: (n = 129)
Importance of Talking With Their Baby	n (%)	n (%)	n (%)
Very Important	146 (98.6)	110 (90.9)	129 (100)
Important	2 (1.4)	1 (0.8)	0 (0.0)
Somewhat Important	0 (0.0)	0 (0.0)	0 (0.0)
Not Important	0 (0.0)	1 (0.8)	0 (0.0)
Confidence/Comfort Providing Language Nutrition	n (%)	n (%)	n (%)
Very Comfortable	146 (98.6)	70 (57.9)	129 (100)
Comfortable	2 (1.4)	3 (2.5)	0 (0.0)
Somewhat Comfortable	0 (0.0)	0 (0.0)	0 (0.0)
Not Comfortable/No Answer	0 (0.0)	0 (0.0)	0 (0.0)
Planned location of follow up care for baby	n (%)	n (%)	n (%)
ı) ASA	1 (0.7)	2 (1.7)	1 (0.8)
2) Brookhaven	11 (7.4)	10 (8.3)	3 (2.3)
3) East Point	4 (2.7)	4 (3.3)	1 (0.8)
4) Grady	0 (0.0)	0 (0.0)	0 (0.0)
5) Kirkwood	3 (2.0)	1 (0.8)	4 (3.1)
6) North Fulton	0 (0.0)	0 (0.0)	1 (0.8)
7) Hughes Spaulding	52 (35.1)	38 (31.4)	56 (43.4)
8) Camp Creek	5 (3.4)	4 (3.3)	2 (1.6)
9) Other	24 (16.2)	28 (23.1)	18 (14)
10) Undecided	48 (32.4)	30 (24.8)	42 (32.6)